

Journal of Experimental Agriculture International

Volume 46, Issue 7, Page 53-63, 2024; Article no.JEAI.117615 ISSN: 2457-0591 (Past name: American Journal of Experimental Agriculture, Past ISSN: 2231-0606)

A Comprehensive Analysis of Chemical Applications for the Production of Brinjal Crop

Mohanraj M^{a++*}, Tapan Kumar Mondal^{b#}, Manju Prem S^{c++}, Manobharathi K^{d†} and Sathish Kumar K^{e‡}

 ^a Department of Agricultural Extension, University of Agricultural Sciences, Bangalore, India.
^b Bidhan Chandra Krishi Vishwa Vidyalaya, Mohanpur, West Bengal, India.
^c Department of Agricultural Extension Education, College of Agriculture, Vellayani, Kerala Agricultural University, Kerala, India.
^d Department of Agricultural Extension, Adhiparashakthi Agricultural College, Kalavai, Ranipet District, Tamil Nadu, India.
^e SRM College of Agricultural Sciences, Chengapattu District, Tamil Nadu, India.

Authors' contributions

This work was carried out in collaboration among all authors. All authors read and approved the final manuscript.

Article Information

DOI: https://doi.org/10.9734/jeai/2024/v46i72557

Open Peer Review History:

This journal follows the Advanced Open Peer Review policy. Identity of the Reviewers, Editor(s) and additional Reviewers, peer review comments, different versions of the manuscript, comments of the editors, etc are available here: https://www.sdiarticle5.com/review-history/117615

> Received: 26/03/2024 Accepted: 31/05/2024 Published: 04/06/2024

Original Research Article

ABSTRACT

Brinjal (*Solanum melongena* L.), commonly known as eggplant, is a crucial vegetable crop cultivated extensively in tropical and subtropical regions. Chemical applications in brinjal cultivation, encompassing fertilizers, pesticides, and growth regulators, play a significant role in enhancing yield

- [†] Research Associate;
- [‡] Assistant Professor;

Cite as: Mohanraj M, Mondal, T. K., Manju Prem S, Manobharathi K, & Sathish Kumar K. (2024). A Comprehensive Analysis of Chemical Applications for the Production of Brinjal Crop. Journal of Experimental Agriculture International, 46(7), 53–63. https://doi.org/10.9734/jeai/2024/v46i72557

⁺⁺ Ph.D. Scholar;

[#] Associate Professor;

^{*}Corresponding author: E-mail: mohanrajpjn2997@gmail.com;

and quality. This comprehensive analysis reviews the latest advancements and methodologies in the chemical management of brinjal crops. It discusses the optimized use of synthetic and organic fertilizers for nutrient management, the strategic application of pesticides for pest and disease control, and the use of plant growth regulators to improve crop growth and productivity. Recent studies emphasize the importance of integrated pest management (IPM) practices to minimize chemical residues and environmental impact. In the Puducherry district, data was collected from five brinjal-growing villages out of sixty-two, utilizing a combination of closed-ended questionnaires for independent variables and open-ended questionnaires for dependent variables. In-person interviews were conducted to gather comprehensive data, which was then evaluated using a range of appropriate and standardized statistical tools. The study identified three dependent variables and fifteen independent factors, focusing on the evaluation of chemicals used in brinjal production, methods for handling these chemicals, and their effects on human health.

Keywords: Brinjal cultivation; chemical use; fertilizers; micro-nutrients and pesticides.

1. INTRODUCTION

Agriculture has always been a crucial driver of the economy in self-sustaining and developing nations. It supplies essential raw materials for the food and feed industries, which are vital for supporting the rapidly growing global population of nearly 7.5 billion people. Agriculture has the potential to significantly transform a country's economy by promoting globalization, technological advancement, economic growth, environmental remediation, biodiversity conservation, and food security and safety [1]. However, the agricultural sector currently faces numerous challenges, including declining crop vields, soil nutrient deficiencies, climate change, water scarcity, decreasing soil fertility. degradation of organic matter in the soil, crop diseases, limited awareness of genetically and modified organisms, an inadequate workforce [2]. To address these challenges, agrochemicals, including both fertilizers and pesticides, have become essential in modern agriculture due to their ability to increase yields with relatively less effort [3]. Research by [4] indicates that a Srivastav balanced application of fertilizers is sufficient to boost production. Examples of inorganic or chemical fertilizers include nitrogen, phosphate, and potassium, while organic fertilizers include manures (yard and green) and composts (including vermicomposts). Among the significant crops, the purple, green, or white pendulous fruit of Solanum melongena L., commonly known as aubergine, stands out as one of the most important vegetables worldwide. It belongs to the Solanaceae family and shares a close resemblance with potatoes and tomatoes. India is the birthplace of eggplants, and they have been grown extensively in southern and eastern Asia. Now, brinjal (aubergine) is ranked

third in global importance after potatoes and tomatoes. In India, approximately 08 million farmers cultivate brinjal, meeting the needs of over 160 million individuals [5]. Globally, brinjal (Solanum melongena L.) is grown extensively, covering 1.86 million hectares with an annual production of 54.08 million tonnes valued at over US\$10 billion. Almost 84% of brinjal production is concentrated in China (61%), followed by India (23%). In India, brinjal cultivation spans 711.30 thousand hectares, with an estimated annual production of 13,557.80 thousand metric tonnes and a productivity of 19.10 metric tonnes per hectare. In Chhattisgarh, India, it is grown on 35,173 hectares with an annual output of 642,335 metric tonnes and a productivity of 18.26 metric tonnes of fruits per hectare, which is lower than the national average [6]. Insects are major pests of crops and cause considerable damage to food crops. They can cause extensive damage to the quality and quantity of the harvest resulting in significant economic losses [7]. The nature of vegetables is a higher productivity nature in a short duration with a valuable source of income source for the improvement of livelihood [8]. Harmful synthetic chemical pesticides have been applied extensively in India to prevent early brinjal fall and boost yield. Premature brinjal fall prevention becoming increasingly dependent is on controlling fungus and insect attacks across the nation. Farmers to apply pesticides 80-100 times during a single planting season to protect their brinjal. The World Health Organization (WHO) report that 20 per cent of pesticide use in the world is concentrated in developing countries, posing a risk to human health and the environment. Families residing in agricultural areas have elevated pesticide levels in their bodies [9]. This study aims to provide a clear analysis of the use of organic and inorganic chemicals in agriculture and their correlation with the socio-economic profile of brinjal growers.

2. MATERIALS AND METHODS

2.1 Study Area

Four districts, spread across many Indian states, are situated within Puducherry's union territory

i.e., Yanam in Andra Pradesh, Mahe in Kerala, Puducherry, and Karaikal in Tamil Nadu. Due to its higher farmer population and brinjal farming region compared to other districts within the Union Territory of Puducherry, the Puducherry district was specifically chosen as the study location. Five communities out of 62 that cultivate brinjal were selected, with each village contributing ten samples, total 50 samples.

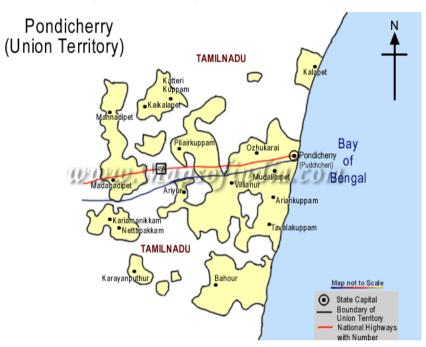


Fig. 1. Map of selected districts

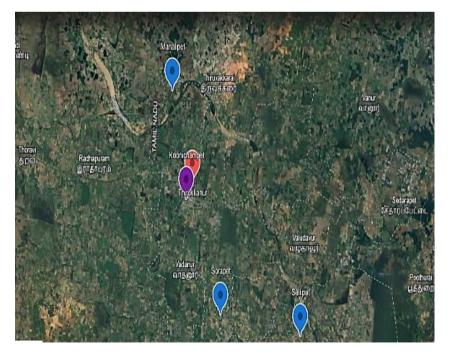


Fig. 2. Pinpoint the selected villages using google Earth

2.2 Research Design

The investigation used an ex-post facto design and purposive sample techniques. Excluding the sample farmers, there were ten participants in the pre-test interviews. To ascertain whether or not the questions were appropriate, suggestions and revisions were essential after the pilot survey. The study was helpful, timely, and had a clear objective. Farmers cultivating brinjal through information in-person provided interviews. The schedule includes both closedended and open-ended questions based on actual needs. To obtain firsthand information for the research study, the data was collected through interpersonal or face-to-face communication. Each interview schedule verifies and double-verifies the information provided by brinjal farmers.

2.3 Statistical Analysis

Frequency, Arithmetic Mean, Standard deviation (S.D), Pearson's Correlation Coefficient (r), and 't'- test. Sample farmers provided the data, which were then analysed using statistical software that can be utilised in Microsoft Excel for data analysis. After that, the data analysis could be developed into an objective-oriented

form, which was necessary for tabulation, graphic representation, categorization, and quantitative numeric forms.

3. RESULTS AND DISCUSSION

The larger amounts of organic manures should be administered in a smaller quantity than what is advised. more fertilizer than is advised being applied. More micronutrients were used than were advised. In the same way, the plant growth regulator was applied in higher amounts than advised. a group of chemicals used as pesticides that are applied in amounts that are either the same or less than those that are advised.

Table 2 demonstrated that, there was no positive coefficient of correlation (r-value) between the application of organic manure (Y1) and the independent variables (X1 to X15). The application of organic manures was positively non-significantly correlated with and the independent variables of age, family size, house type, maternal possession, technology adoption of television, smartphone, and two-wheeler, irrigation, farm mechanization and impersonal cosmopolite in source of information, and social participation.

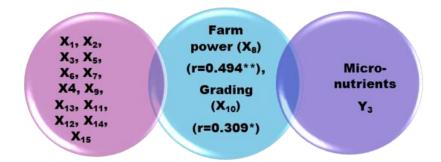


Fig. 3. Coefficient of correlation (r value) between application of Micro-nutrients (Y₃) and independent variables (X₁ to X₁₅)

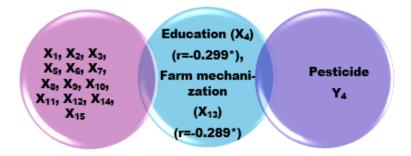


Fig. 4. Coefficient of correlation (*r* value) between application of Pesticides (Y₄) and independent variables (X₁ to X₁₅)

SI. No	Application of Chemicals	Doses (Kg / Acre)					
		Recommended	Mean	Max.	Min.		
Α.		Organic Manure					
1.	Farmyard Manures	1000	345	750	250		
2.	Vermicompost	500	432	750	300		
2. B.		Fertilizers					
1.	Fractomphos (19:19:0:13)	400	777	1250	300		
2.	DAP (18:46)	100	154	200	100		
3.	Complex (IPL- All -17)	400	184	200	100		
2. 3. C. 1.		Micronutrient					
1.	Sulphur	0.5	1.58	2	1		
2.	Boron	0.15	0.34	0.5	0.3		
D.		Plant Growth Hormone)				
D. 1. E.	Gibberellic Acid – 0.001%	0.1	0.19	0.25	0.12		
E.		Pesticides					
		Organophosphate					
1.	Monocrotophos	0.35	0.35	0.4	0.3		
2.	Choloropyriphos 20% EC	0.25	0.25	0.3	0.2		
3.	Acephate 75% SP	0.25	0.26	0.35	0.2		
		Pyrethroids					
4.	Cypermethrin 25% EC	0.25	0.26	0.3	0.25		
		Benzene Dicarboxiamid	es				
5.	Flubendamide 20% w/w	0.1	0.10	0.12	0.1		
		Neo-Nicotinoid					
6.	Imidacloprid 17.8% SL	0.1	0.10	0.12	0.05		
7.	Acetamiprid 20% SP	0.1	0.14	0.2	0.1		
8.	Thiamethoxam 25%WG	0.1	0.09	0.12	0.07		
		Avermectin					
9.	Emamectin Benzoate 5%SG	0.1	0.11	0.17	0.1		
10.	Dimethoate 30% EC	0.25	0.24	0.35	0.2		
11.	Profonophos 50% EC	0.25	0.26	0.3	0.25		
12.	Flonicamide 50% w/w	0.15	0.13	0.2	0.1		
13.	Phenthoate 50% EC	0.25	0.24	0.25	0.2		

Table 1. Application of organic and inorganic chemicals in Puducherry

Mohanraj et al.; J. Exp. Agric. Int., vol. 46, no. 7, pp. 53-63, 2024; Article no.JEAI.117615

SI. No	Application of Chemicals	Doses (Kg / Acre)					
		Recommended	Mean	Max.	Min.		
14.	Chloranthranil 18.5% w/w SC	0.05	0.05	0.06	0.05		
15.	Propargite 57% EG	0.25	0.24	0.25	0.2		
		Phenyl pyrazole					
16.	Fipronil 5%SC	0.25	0.23	0.25	0.2		
		Fungicides					
17.	Carbendazim 50% WP	0.25	0.24	0.27	0.2		
18.	Difenoconozole 25% EC	0.1	0.11	0.8	0.1		
19.	Copper Oxy Chloride 50% WP	0.5	0.49	0.5	0.45		
20.	Azoxystrobin 8.3%WG+ Mancozeb 66.7% WG	0.25	0.24	0.25	0.22		

(Source: Primary and Secondary data)

Х	Variables	Y ₁	(n=50)	
		Pearson's Correlation Coefficient (r value)	<i>P</i> value	
1.	Age	0.153 ^{NS}	0.289	
2.	Caste	-0.188 ^{NS}	0.191	
3.	Occupation	-0.108 ^{NS}	0.454	
4.	Education	-0.079 ^{NS}	0.583	
5.	Land	-0.21 ^{NS}	0.143	
6.	Family: Type	-0.052 ^{NS}	0.72	
	Family: Size of Family	0.044 ^{NS}	0.761	
7.	House	0.126 ^{NS}	0.385	
8.	Farm Power	-0.034 ^{NS}	0.814	
9.	Maternal possession	0.246 ^{NS}	0.085	
10.	Grading	-0.147 ^{NS}	0.307	
11.	Technology Adoption:			
	Radio	-0.169 ^{NS}	0.242	
	Television	0.005 ^{NS}	0.971	
	Smart Phone	0.078 ^{NS}	0.59	
	Two-Wheeler	0.002 ^{NS}	0.991	
	Car	0.00 ^{NS}	0.00	
12.	Irrigation	0.26 ^{NS}	0.068	
13.	Farm Mechanization	0.059 ^{NS}	0.682	
14	Source of Information:			
	a. Impersonal Cosmopolite	0.067 ^{NS}	0.643	
	b. Personal Cosmopolite	-0.037 ^{NS}	0.799	
	c. Personal Localite	-0.009 ^{NS}	0.951	
15.	Social Participation	0.218 ^{NS}	0.128	

Table 2. Correlation between application of organic manures and independent variables

* P < 0.05 ** P <0.01

X	Variables	(n=50)							
		Y ₂		Y ₃		Y4		Y ₅	
		Pearson's Correlation Coefficient (r value)	P value	Pearson's Correlation Coefficient (<i>r</i> Value)	<i>P</i> value	Pearson's Correlation Coefficient (<i>r</i> value)	P value	Pearson's Correlation Coefficient (<i>r</i> value)	<i>P</i> value
1.	Age	0.118 ^{NS}	0.414	0.199 ^{NS}	0.165	0.019 ^{NS}	0.898	-0.185 ^{NS}	0.198
2.	Caste	0.128 ^{NS}	0.376	-0.05 ^{NS}	0.731	0.062 ^{NS}	0.669	0.163 ^{NS}	0.257
3.	Occupation	0.01 ^{NS}	0.945	-0.194 ^{NS}	0.177	0.003 ^{NS}	0.985	0.325*	0.021
4.	Education	0.063 ^{NS}	0.663	-0.146 ^{NS}	0.313	-0.299*	0.035	-0.063 ^{NS}	0.664
5.	Land	0.091 ^{NS}	0.529	0.035 ^{NS}	0.81	0.229 ^{NS}	0.11	0.264 ^{NS}	0.064
6.	Family: Type	0.006 ^{NS}	0.968	-0.001 ^{NS}	0.993	-0.109 ^{NS}	0.452	-0.136 ^{NS}	0.348
	Size of Family	0.005 ^{NS}	0.972	-0.245 ^{NS}	0.087	0.057 ^{NS}	0.696	-0.176 ^{NS}	0.221
7.	House	-0.008 ^{NS}	0.956	0.186 ^{NS}	0.196	0.053 ^{NS}	0.713	0.001 ^{NS}	0.997
8.	Farm Power	-0.267 ^{NS}	0.061	0.494**	0	0.025 ^{NS}	0.864	0.310*	0.028
9.	Maternal possession	-0.122 ^{NS}	0.398	-0.079 ^{NS}	0.587	-0.191 ^{NS}	0.184	0.104 ^{NS}	0.471
10.	Grading	-0.211 ^{NS}	0.141	0.309*	0.029	-0.141 ^{NS}	0.329	-0.018 ^{NS}	0.903
11.	Technology Adoption:								
	Radio	-0.039 ^{NS}	0.785	-0.243 ^{NS}	0.089	-0.156 ^{NS}	0.279	0.001 ^{NS}	0.993
	Television	0.143 ^{NS}	0.321	-0.21 ^{NS}	0.143	0.171 ^{NS}	0.235	-0.136 ^{NS}	0.347
	Smart Phone	-0.091 ^{NS}	0.532	0.073 ^{NS}	0.614	0.123 ^{NS}	0.394	0.072 ^{NS}	0.62
	Two-Wheeler	-0.004 ^{NS}	0.981	-0.137 ^{NS}	0.342	-0.173 ^{NS}	0.229	-0.072 ^{NS}	0.618
	Car	0.00	0.00	0.00 ^{NS}	0.00	0.00	0.00	0.00	0.00
12.	Irrigation	0.237 ^{NS}	0.097	0.057 ^{NS}	0.695	-0.058 ^{NS}	0.689	0.131 ^{NS}	0.363
13.	Farm Mechanization	0.213 ^{NS}	0.137	-0.017 ^{NS}	0.908	-0.289*	0.042	-0.166 ^{NS}	0.25
14.	Source of Information:								
	a. Impersonal Cosmopolite	0.079 ^{NS}	0.585	0.17 ^{NS}	0.237	0.076 ^{NS}	0.599	-0.094 ^{NS}	0.518
	b. Personal Cosmopolite	-0.139 ^{NS}	0.336	-0.056 ^{NS}	0.7	-0.084 ^{NS}	0.563	0.105 ^{NS}	0.468
	c. Personal Localite	-0.239 ^{NS}	0.094	0.16 ^{NS}	0.268	-0.068 ^{NS}	0.638	0.281*	0.048
15.	Social Participation	0.066 ^{NS}	0.647	0.106 ^{NS}	0.464	-0.117 ^{NS}	0.419	0.067 ^{NS}	0.646

Table 3. Correlation between application of fertilizers (Y₂), Micro-nutrient (Y3), Pesticides (Y4), Plant Growth Regulator(Y5) and independent variables

* P < 0.05

** P < 0.01

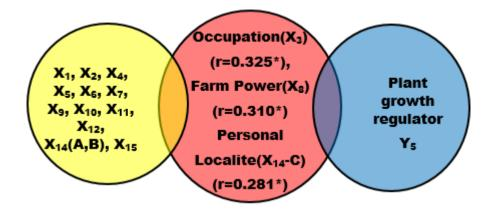


Fig. 5. Coefficient of correlation (*r* value) between application of Plant growth regulators (Y₅) and independent variables (X₁ to X₁₅)

However, there is a negative and non-significant link found between the application of organic manures and caste, occupation, education, land holding, family type, farm power, grading, technology adoption of radio, personal cosmopolite, and personal localite.

It is depicted that the application of fertilizers was positively and non-significantly correlated with age, caste, occupation, education, land, family type, family size, television in the adoption of irrigation, farm mechanization. technoloav. impersonal cosmopolite in the source of information, and social participation. In contrast, there was a negative and non-significant link between the application of fertilizers and the following factors: house, farm power, maternal possession, grading, radio, smartphone, twowheeler in terms of technology adoption, personal cosmopolite, and personal localite in terms of information source.

It is depicted from Fig. 3 that the application of micronutrients has the most significant correlation coefficient with the independent variable of farm power. Grading's independent variable and the application of micronutrients are correlated. The application of significantly positively micronutrients was and nonsignificantly correlated with independent variables such as age, land, house, farm power, grading, adoption of smartphones in technology, irrigation, impersonal cosmopolite, personal localite, and social involvement. In contrast, the application of micronutrients was negatively and non-significantly correlated with caste. occupation, education, family type, size, mother possession, radio, television, two-wheeler in technology adoption, agricultural mechanisation, and personal cosmopolite.

Fig. 4 it is obvious that the independent variables of farm mechanisation and education have a considerable impact on pesticide use (Y4). The usage of pesticides was positively and nonsignificantly correlated with independent factors such as age, caste, occupation, land, family size, house, farm power, television, and smart phone of technological adoption in terms and impersonal, cosmopolitan information sources. In contrast, there was a negative and nonsignificant link found between the use of pesticides and factors such as education, family type, maternal possession, grading, adoption of radio and two-wheelers, irrigation, agricultural mechanisation, personal cosmopolite, and personal localite as information sources.

Fig. 5, it is clear from the information source that the independent variables of employment, farm output, and personal location significantly correlate with the use of plant growth regulators ('Y5'). The use of plant growth regulators was positively and non-significantly correlated with independent variables such as caste, occupation. land, house, farm power, maternal possession, irrigation, personal cosmopolites, personal localites in source of information, and social the participation. In contrast, following independent variables affect the adoption of technology: television, two-wheelers, age, education, family size, type, and status; agricultural mechanisation; and impersonal, cosmopolitan information sources.

3.1 Discussion

According to this study, brinjal farmers utilize both inorganic chemicals and organic manures to prevent most pests and diseases. However, the majority of farmers exceed the recommended chemical usage, as indicated in Table 1. That collected data on chemical use patterns from locals and dealers in local input shops. Unfortunately, both acute and long-term human health are impacted by this practice. "The knowledge gained will provide a wide perspective on the steps required in conducting research. As a result, research can be organised with a calculated risk, taking into consideration future difficulties. For the current study, a thorough literature review was conducted, and numerous relevant concepts were pooled to determine the dimensions. The findings of the result of chemical handling practices followed by farmers similar to [10-16].

4. CONCLUSION

Fertilizer consumption is high in the Union Territory of Puducherry, compared to other Indian states and union territories. Chemicals used in agricultural and horticultural crops include fertilizers, pesticides, plant growth regulators, and micronutrients. Most chemicals, including fertilizers, pesticides, plant growth and micronutrients, regulators. are recommended by shop dealers. However, often lack awareness of farmers the recommended doses and proper chemical handling practices. The optimization of brinjal crop yield in Puducherry, is based on a balanced chemical application strategy that combines practical scientific knowledge with field management techniques. Continuous research, extension services, and farmers' education are all required to promote sustainable agricultural practices and ensure the long-term viability of brinjal cultivation in the region.

ACKNOWLEDGEMENT

I thank to beloved parents, Dr. Tapan Kumar Mondal (Chairperson), Seniors: Dr. Dinesh kumar, Assistant Professor, College of Agricultural Sciences, Karunya Institute of Technology and Sciences, Coimbatore and Bidhan Chandra Krishi Vishwavidyalaya, West Bengal.

COMPETING INTERESTS

Authors have declared that no competing interests exist.

REFERENCES

1. Singh RP, Handa R, Manchanda G. Nanoparticles in sustainable agriculture:

An emerging opportunity. Journal of Controlled Release. 2021;329:1234-1248.

- 2. Acharya A, Pal PK. Agriculture nanotechnology: Translating research outcome to field applications by influencing environmental sustainability. NanoImpact. 2020;19(4):100232-100240.
- Alix A, Capri, E. Modern agriculture in Europe and the role of pesticides. Adv. Chem. Pollut. Environ. Manage. Prot. 2018;2:122-130.
- 4. Srivastav AL. Chemical fertilizers and pesticides: Role in groundwater contamination. In agrochemicals detection, treatment and remediation. Butterworth-Heinemann. 2020;143-159.
- Raza MS, Rahman A, Rahaman KM, Juliana FM, Hossain S, Rahman A, Hossain K, Alam J. And Asaduzzaman M. Present status of insecticides use for the cultivation of brinjal in Kushtia Region, Bangladesh. Internatl. J. Engineer. Sci. Inven. 2018;7(1):44-51.
- Mishra S, Bisen RK, Verma SK, Agrawal HP, Chaure NK, Keshry PK, Kumar A, Vaibhav V. Assessment of foliar application of micronutrients on yield attributes and yield of brinjal (Solanum melongena L.). Internatl. J. Plant & Soil Sci. 2013;35(22):41-45.
- Maqsood S, Shafi MU, Javaid A, Khan IH, Ali M. and Ferdosi MFH. Control of insect pests and yield improvement in brinjal by plant extracts. Int. J. Biol. Biotech. 2023; 20(2):329-335.
- Singh PL, Singh PK, Singh OP, Kumar DA. A study on trend analysis of area, production and productivity of brinjal in Uttar Pradesh. The Pharma. Innov. J. 2023;12(7):322-325.
- Afari-Sefa V, Bediako AE, Kenyon L, Micah JA. Pesticide use practices and perceptions of vegetable farmers in the cocoa belts of the Ashanti and Western Regions of Ghana. Adv. Crop Sci. Techn. 2015;3(3):1-10.
- Kumari P, Basavaraja H. Perception of farmers and consumers on pesticide use in Brinjal. IOSR J. Comp. Engineer. (IOSR-JCE). 2018;20(1):15-21.
- Ahmed N, Englund JE, Ahman I, Lieberg M, Johansson E. Perception of pesticide use by farmers and neighbors in two periurban areas. Sci. Tot. Environ. 2011; 412:77-86.
- 12. Anonymous. A report of apeda products. Fresh Fruits and Vegetables; 2023.

Available:www.apeda.gov.in/apedawebsite /six_head_ product/FFV.html.

- 13. Choudhary A. Adverse health effects of organophosphate pesticides among occupationally exposed farm sprayers: A case study of Bhopal Madhya Pradesh, India. Asian J. Biomed. & Pharma. Sci. 2014;4(35):30-39.
- Cevizci S, Babaoglu UT, Bakar C. Evaluating pesticide use and safety practices among farmworkers in gallipoli peninsula, Turkey. Southeast Asian. Trop. Med. & Pub. Heal. 2015;46(1):143-154.
- Kobir, Hasan MA, Rahman Pervin MAM, Farzana F, Karim MR, Miah SJ, Hoque A, Paul A, Rahman A. Unsafe use of pesticide and its impact on health of farmers: A case study in Burichong Upazila, Bangladesh. J. Environ. Sci. Tox. & Food Techno. 2014; 8(1):57-67.
- 16. Shetty PK, Murugan M, Hiremath MB, Sreeja KG. Farmers' education and perception on pesticide use and crop economies in Indian agriculture. J. Experi. Sci. 2010;1(1):3-8.

© Copyright (2024): Author(s). The licensee is the journal publisher. This is an Open Access article distributed under the terms of the Creative Commons Attribution License (http://creativecommons.org/licenses/by/4.0), which permits unrestricted use, distribution, and reproduction in any medium, provided the original work is properly cited.

Peer-review history: The peer review history for this paper can be accessed here: https://www.sdiarticle5.com/review-history/117615