



SCIENCEDOMAIN international www.sciencedomain.org



Seismic Reliability of the Shallow Footings against Bearing Failure of the Soil

S. K. Shill^{1*} and M. M. Hoque¹

¹Department of Civil Engineering, Dhaka University of Engineering and Technology (DUET), Gazipur, Bangladesh.

Authors' contributions

This work was carried out in collaboration between two authors. Author SKS designed the study, performed the statistical analysis, wrote the protocol, and wrote the first draft of the manuscript and managed literature searches. Author MMH verified the analyses of the study and literature searches. Both authors read and approved the final manuscript.

Article Information

DOI: 10.9734/BJAST/2016/24396 <u>Editor(s):</u> (1) Rares Halbac-Cotoara-Zamfir, Hydrotechnical Engineering Department, "Politehnica" University of Timisoara, Romania. (2) Humberto Varum, Department of Civil Engineering, Faculty of Engineering of the University of Porto, Portugal. <u>Reviewers:</u> (1) Ahmed Abdelraheem Farghaly, Sohag University, Egypt. (2) Ronald David Ugel Garrido, Univesitat Politecnica de Catalunya, Spain. Complete Peer review History: <u>http://sciencedomain.org/review-history/13854</u>

Original Research Article

Received 18th January 2016 Accepted 7th March 2016 Published 25th March 2016

ABSTRACT

The paper presents the reliability of Reinforced Concrete (RC) shallow footings designed following the provision of Bangladesh National Building Code (BNBC) 2006. The principal objective of the study is to evaluate the reliability and corresponding failure probability of shallow footings designed following BNBC 2006. To achieve the objective of the study, three model buildings having different number of stories have been designed following the BNBC 2006. The bearing failure of soil has been used as performance function only. The statistical parameters of the design variables have been selected from available literatures. Monte Carlo Simulation (MCS) method has been used in the study. From the analytical investigation, it is found that the reliability of shallow footings highly depends on the Coefficient of Variation (COV) of bearing capacity of soil. The reliability index varies from 2.29 to 2.46 for COV of soil of 0.40 using a factor of safety of 2.50 under earthquake load. Reliability of footing increases with the decrease of COV of soil. It is also found that the performance of RC shallow footings designed using BNBC 2006 is poor under the earthquake load.

*Corresponding author: E-mail: sukanta.duet82@duet.ac.bd;

Keywords: Monte Carlo Simulation (MCS); model building; shallow footing; performance functions; COV.

1. INTRODUCTION

Bangladesh is an earthquake prone country. Earthquakes are always of stochastic nature. Due to existence of active faults in Bangladesh, there is a high probability of occurrence of a large magnitude earthquake in Bangladesh [1]. Therefore it is necessary to predict the probability of failure of structure and their supporting foundation due to future earthquakes. Since, uncertainties are present in different parameters accounting for the analysis and design of any structure; so, it is very difficult to measure absolute safety for any structure using deterministic analysis. Because of the presence of uncertainty in the design parameters, the structural members as well as their foundation are certainly uncertain. Therefore, one of the most important ways to specify a rational criterion for measuring the safety of a structure is its reliability or probability of failure. The reliability of a structure is its ability to fulfill its design purpose for some specified design lifetime [2]. Reliability is often understood to equal the probability that a structure will not fail to perform its intended function. The term failure of structure does not necessarily mean catastrophic failure but is used to indicate that the structure does not perform as desired. However, engineering community, building users and building owners always expect any building or non-building structure and their supporting foundation to be designed with a reasonable margin of safety. In practices, these expectations are considered bv following the code requirements. Consequently, many design codes in various parts of the world are now under revision from the allowable or the working stress design format (ASD or WSD) to the Load and Resistance Factor Design format (LRFD) based on reliability. Presently, Norway, Canada, United States of America, United Kingdom follows the reliability based design of structures (or buildings) and other countries are in the process of modifying their standards [3]. So far, the reliability of structure and their foundation designed following BNBC 2006 has not yet been evaluated. So, the principal aim of this study is to evaluate the reliability of shallow footings designed following BNBC 2006.

Probability-based design of structure became practically realizable in the 1970's and its conceptual framework was developed by Ang and Cornell [4], influenced by Freudenthal's pioneering work on structural safety [5]. Applications of reliability concepts in geotechnical engineering have been reported by Ang and Tang [6], Vanmarcke [7,8], Whitman [9], Li and Lumb [10], Oka and Wu [11], Mostyn and Li [12], Tang [13], Christian et al. [14], Chowdhury and Xu [15], Morgenstern [16], Phoon and Kulhawy [17,18], Duncan [19], Phoon et al. [20], Christian [21].

2. STUDY CASE

2.1 Model Buildings

To evaluate the reliability of shallow footing a total three lightly loaded Ready Made Garments (RMG) industries buildings are considered as model buildings. The location of all model buildings is considered at Zone-II of BNBC zoning map in context of Bangladesh. According to BNBC 2006, the building is classified as occupancy G [22]. The structural form of model building is an intermediate moment resisting frame having RC floor panel supported by beam all sides. The beam column grid of model building is presented in Fig. 1 and building geometries are presented in Table 1.

Building ID	No. of Span in x-direction	•	Span length in both direction		Typical storey height	No. of storey
	(Nos.)	(Nos.)	(m)	(m)	(m)	(Nos.)
Model building-1	3	3	6.0	2.44	3.50	6
Model building-2	3	3	6.0	2.44	3.50	8
Model building-3	3	3	6.0	2.44	3.50	10

Table 1. Building geometries of three model buildings

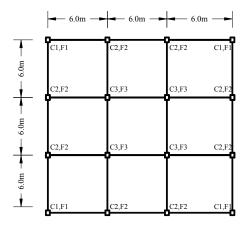


Fig. 1. Beam column grid of model building

2.2 Variability in Loads

2.2.1 Dead load

Dead loads are typically treated as normal random variables. Generally the total dead load remains constant throughout the life of structure [2]. In this study a coefficient of variation COV of 10 percent is assigned to dead load and distribution of dead load is considered as normal distribution [23].

2.2.2 Live load

Live loads are always variable in nature. It is normally idealized as a uniformly distributed load. The statistical parameters of live load depend on the area under consideration. The larger the area which contributes to the live load, the smaller the magnitude of the load intensity [2]. A coefficient of variation COV of 25 percent for the live load in office buildings fit a type I extreme value distribution [23]. For the reliability analysis of shallow footing a wide range of COV for live loads in industrial building is considered in the present study.

2.2.3 Earthquake load

The highly variable earthquake load is considered as random variables in this research. A coefficient of variation COV of 138 percent is assigned to earthquake load and distribution of earthquake is considered as Extreme type I [23].

2.3 Variability of Soil

The COV of mixed soil is 0.41 [24]. The COV of the inherent variability for N value are between

25% and 50% [25] and the probability distribution for N is assumed to be lognormal because: (i) most soil properties can be modeled adequately as lognormal random variables [26] and (ii) negative values of N are inadmissible. However, in this study, the COV of SPT is considered as 40% and the distribution of N value is considered as lognormal.

3. METHODOLOGY

3.1 Reliability Analysis

The objective of the reliability analysis is to determine the probability of failure. The probability of failure p_f is the probability that the realization of the basic variables yield a point in the failure domain, i.e. $p_f = P[G(x)] \le 0$.

Where, x = vector of basic variable; and G(x) limit state function defined such that the region G(x)≤0 corresponds with the failure mode of interest. The corresponding reliability index β can be calculated from β =- $\Phi^{(-1)}$ (p_f), where, $\Phi^{(-1)}$ inverse of the standard normal cumulative distribution function. The graphical presentation of reliability index is shown in Fig. 2. Where, Q is the load effects and R is the effect of resistance. The reliability indices, β for most geotechnical components and systems lie between 1 and 5, corresponding to probabilities of failure ranging from about 0.16 to 3 × 10⁻⁷, as shown in Table 2 (US Army Corps of Engineers, 1997).

3.2 Random Variables

The nominal mean values are obtained from the deterministic analysis of model buildings. Table 3 presents the list of basic variables that are considered in the study for reliability evaluation of footings.

3.3 Performance Functions

The loads Q_i and resistance R_i are treated as random variables. The limit-state functions $g_i(x)$ for the various failure modes are formulated as $g_i(x) = R_i(x) - Q_i(x)$ where R_i and Q_i denote the modal capacities and demands, respectively. The performance function or limit state of interest for bearing capacity of soil can be defined as $g = (q_u - \gamma z) - \frac{P}{BxL}$, Where, $(q_u - \gamma z) =$ the net ultimate bearing capacity of soil. $\frac{P}{BxL} =$ the upward soil pressure below the base. If g < 0, the footing fails and when $g \ge 0$ the footing is safe.

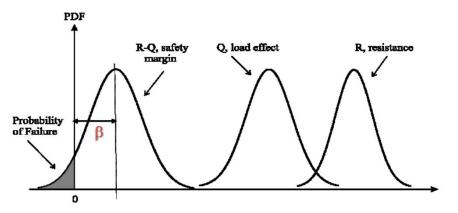


Fig. 2. Failure probability, load effect and resistance effect

Table 2. The range of geotechnical reliability index (US Army Corps of Engineers 1997)
--

Reliability Index β	Probability of failure $p_f = \Phi(-oldsymbol{eta})$	Expected performance level Hazardous		
1.0	0.16			
1.5	0.07	Unsatisfactory		
2.0	0.023	Poor		
2.5	0.006	Below average		
3.0	0.0001	Above average		
4.0	0.00003	Good		
5.0	0.000003	High		

Table 3. List of random variables

Xi	Description	Distribution	Mean	COV	References
DL	Dead Load	Normal	Nominal	0.1	Ellingwood, et al. 1980 [23]
LL	Live Load	Extreme type I	Nominal	0.25	Ellingwood, et al. 1980 [23]
EQ	Earthquake Load	Extreme type I	Nominal	1.38	Ellingwood, et al. 1980 [23]
Y	Unit weight of soil	Normal	Nominal	0.10	Lee et al. 1983
q u	Bearing capacity of soil based on N value	Lognormal	1.0	0.25-0.50	Phoon and Kulhawy 1999a [17]

4. RESULTS AND DISCUSSION

4.1 Reliability under Earthquake Loads

The reliability indices of shallow footing against the flexural moment, flexural shear, punching shear, and bearing capacity failure of soil under earthquake loads are presented in Table 4.

From the Table 4, it is seen that the reliability of footings against bearing failure of soil varies from 2.29 to 2.46 under the effect of earthquake load considering FS = 2.50 and COV = 0.40. The reliability of shallow footings decreases with the increase of earthquake loads. In case of all model buildings, the reliability of corner footings under earthquake load is lower than other footings of same building [27].

4.2 Effect of COV of Soil on the Reliability of Footings

Effect of COV of soil on the bearing capacity reliability of shallow footings considering the effect of earthquake loads of model building-1, model building-2 and model building-3 are presented in Table 5, Table 6 and Table 7, respectively.

From Fig. 3, Fig. 4 and Fig. 5 it is seen that the reliability of footing increases with the decrease of COV of soil. When the COV of soil \leq 30%, the reliability of shallow footing is *above average* under the earthquake loads using a FS=2.50. On the other hand, it is also observed that if the COV of soil \geq 40%, the reliability of shallow footing is *unsatisfactory to poor* using a FS = 2.50 [27].

Model	Footing	Gravit	y loads	EQ load	Width of	Factor	COV of	Bearing capacity
building	ID	DL	LL		footing B	of safety	soil	reliability index
		(kN)	(kN)	(kN)	(m)	(FS)	(%)	(β)
1	F1	810	354	68	2.02	2.50	0.40	2.34
	F2	1261	635	84	2.58	2.50	0.40	2.38
	F3	1505	1150	1	3.08	2.50	0.40	2.44
2	F1	1146	506	94	2.41	2.50	0.40	2.32
	F2	1725	990	127	3.09	2.50	0.40	2.36
	F3	2005	1820	05	3.68	2.50	0.40	2.43
3	F1	1491	657	137	2.74	2.50	0.40	2.29
	F2	2192	1271	180	3.48	2.50	0.40	2.35
	F3	2537	2271	10	4.10	2.50	0.40	2.46

Table 4. Reliability indices of footings under seismic loads

Table 5. Effect of COV of soil on the reliability of footings considering earthquake load for model building-1

Footing		Loads		Width of	Factor of	COV of	Bearing capacity
ID	DL	LL	EQ	footing B	safety	soil	reliability
	(kN)	(kN)	(kN)	(m)	(FS)	(%)	(β)
F1	810	354	68	2.02	2.5	30	3.10
						35	2.69
						40	2.35
						45	2.07
						50	1.90
F2	1261	635	84	2.58	2.5	30	3.08
						35	2.70
						40	2.38
						45	2.11
						50	1.91
F3	1505	1150	01	3.08	2.5	30	3.15
						35	2.77
						40	2.46
						45	2.24
						50	2.02

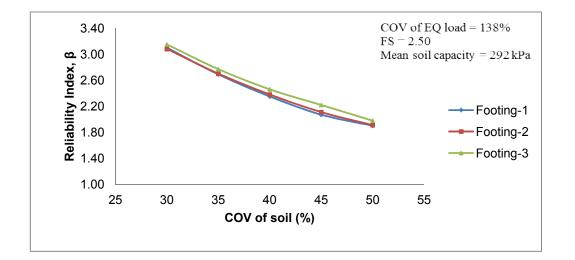


Fig. 3. Effect of COV of soil on the reliability of footings of model building-1 under earthquake loads

Footing ID		Loads	Loads Width of footing,		Factor of	COV of	Bearing capacity
	DL	LL	EQ	В	safety	soil	reliability
	(kN)	(kN)	(kN)	(m)	(FS)	(%)	(β)
F1	1146	506	94	2.41	2.5	30	3.08
						35	2.70
						40	2.34
						45	2.05
						50	1.91
F2	1725	990	127	3.09	2.5	30	3.05
						35	2.67
						40	2.36
						45	2.10
						50	1.90
F3	2005	1820	05	3.68	2.5	30	3.16
						35	2.76
						40	2.45
						45	2.20
						50	1.96

Table 6. Effect of COV of soil on the reliability of footings	considering earthquake load for
model building-2	

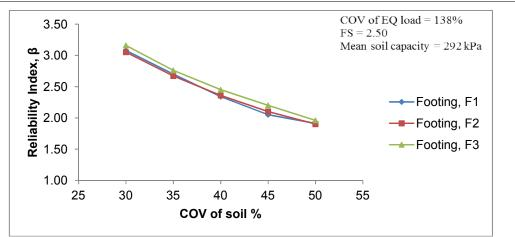


Fig. 4. Effect of COV of soil on the reliability of footings of model building-2 under earthquake loads

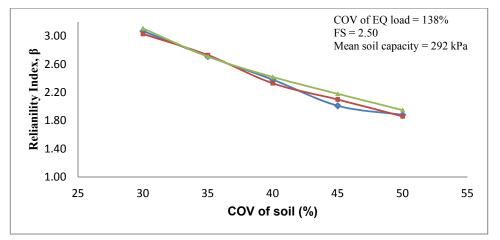


Fig. 5. Effect of COV of soil on the reliability of footings of model building-3 under earthquake loads

Footing	Loads			Width of		COV of	Bearing capacity
ID	DL	LL	EQ	footing, B	safety	soil	reliability
	(kN)	(kN)	(kN)	(m)	(FS)	(%)	(β)
F1	1491	657	137	2.74	2.5	30	3.07
						35	2.71
						40	2.38
						45	2.01
						50	1.88
F2	2192	1271	180	3.48	2.5	30	3.03
						35	2.73
						40	2.33
						45	2.10
						50	1.86
F3	2537	2271	10	4.10	2.5	30	3.11
						35	2.71
						40	2.42
						45	2.18
						50	1.95

Table 7. Effect of COV of soil on the reliability of footings considering earthquake load for model building-3

5. CONCLUSION

The reliability index against bearing failure of soil varies from 2.29 to 2.46 under the effect of earthquake load when FS=2.50 and COV of soil is 0.40. However the reliability of footing increases with the decrease of COV of soil. When the COV of soil \leq 30%, the reliability of shallow footing is above average under the earthquake loads using a FS = 2.50. On the other hand, if the COV of bearing capacity of soil \geq 40%, the reliability of shallow footing under earthquake is unsatisfactory to poor using a FS = 2.50. The reliability of corner footings under earthquake load is lower than other footings of same building. In the case of interior footings where earthquake load is very lower or negligible, the reliability of footings against bearing failure of soil is approximately similar in both cases of gravity loads and for earthquake load.

DISCLAIMER

This manuscript was presented in the conference.

Conference name: "International Conference on Recent Innovation in Civil Engineering for Sustainable Development (IICSD-2015)"

Conference link is:

"https://www.researchgate.net/profile/Sukanta K umer Shill/publication/286724742 Effect of Soil Variability on the Reliability of Shallow Footi ngs_under_Earthquake_Loads/links/56764f5608 aebcdda0e4977d.pdf?inViewer=0&pdfJsDownlo ad=0&origin=publication_detail " date DECEMBER 2015

COMPETING INTERESTS

Authors have declared that no competing interests exist.

REFERENCES

- 1. Ali MH, Choudhury JR. Seismic zoning of Bangladesh. International seminar on recent developments in earthquake disaster mitigation, Institute of Engineers Bangladesh, Dhaka; 1994.
- 2. Nowak AS, Collins KR. Reliability of structures. McGraw-Hill International Editions, Civil Engineering Series, Singapore; 2000.
- 3. Ranganathan R. Structural reliability analysis & design. First Jaic. Mumbai-400 001: Jaico Publishing House; 1999.
- Ang AHS, Cornell CA. Reliability bases of structure safety and design. Journal of Structural Division. ASCE. 1974;100(9): 1755-1769,
- 5. Freudenthal AM. Safety of structures. Trans. ASCE. 1947;112:125-180.
- Ang AHS, Tang WH. Probability concepts in engineering planning and design. Basic Principles, John Wiley, New York. 1975;1.
- 7. Vanmarcke EH. Probabilistic modeling of soil profiles. Journal of the Geotechnical

Engineering Division, ASCE. 1977a; 103(GT11):1227-1246.

- Vanmarcke EH. Reliability of earth slopes. Journal of the Geotechnical Engineering Division. ASCE. 1977b;103(GT11): 1247-1265.
- Whitman RV. Evaluating calculated risk in geotechnical engineering. The Seventeenth Terzaghi Lecture, Journal of Geotechnical Engineering. ASCE. 1984; 110(2):145-188.
- Li KS, Lumb P. Probabilistic design of slopes. Canadian Geotechnical Journal. 1987;24(4):520-535.
- Oka Y, Wu TH. System reliability of slope stability. Journal of Geotechnical Engineering. ASCE. 1990;116(8):1185-1189.
- Mostyn GR, Soo S. The effect of autocorrelation on the probability of failure of slopes. In Proceedings of 6th Australian-New Zealand Conference on Geomechanics. 1992;542-546.
- Tang WH. Recent developments in geotechnical reliability. In Probabilistic Methods in Geotechnical Engineering, Rotterdam. 1993;3-27.
- 14. Christian JT, Ladd CC, Baecher GB. Reliability applied to slope stability analysis. Journal of Geotechnical Engineering. ASCE. 1994;120(12):2180-2207.
- Chowdhury RN, Xu DW. Geotechnical system reliability of slopes. Reliability Engineering and System Safety. 1995; 47(3):141-151.
- 16. Morgenstern NR. Towards landslide risk assessment in practice. Landslide risk assessment (Eds. Cruden and Fell), Balkema, Rotterdam. 1997;15-24.
- 17. Phoon KK, Kulhawy FH. Characterization of geotechnical variability. Canadian Geotechnical Journal. 1999a;36:612-624.
- Phoon KK, Kulhawy FH. Evaluation of geotechnical property variability. Canadian Geotechnical Journal. 1999b;36:625-639.
- 19. Duncan JM. Factors of safety and reliability in geotechnical engineering. Journal of

Geotechnical and Geo-environmental Engineering. ASCE. 2000;126(4):307-316.

- Phoon KK, Becker DE, Kulhawy FH, Honjo Y, Ovesen NK, Lo SR. Why consider reliability analysis for geotechnical limit state design? LSD2003: International Workshop on Limit State Design in Geotechnical Engineering Practice, Phoon, Honjo & Gilbert (eds), World Scientific Publishing Company; 2003b.
- Christian JT. Geotechnical engineering reliability: How well do we know what we are doing?" Geotechnical and Geoenvironmental Engineering. ASCE. 2004;130(10):985-1003.
- 22. BNBC. Bangladesh National Building Code. Housing and Building Research Institute, Darussalam, Mirpur, Dhaka-1218, and Bangladesh Standards and Testing Institution, 16/A, Tejgaon Dhaka, 2nd edition; 2006.
- Ellingwood BR, Galambos TV, MacGregor JG, Cornell, CA. Development of a probability based load criterion for American National Standard A58", NBS Special Report 577, U.S. Department of Commerce, National Bureau of Standards; 1980.
- Reese LC, Cox WR, Coop FD. Analysis of laterally loaded piles in sand. In Proceedings of 6th Offshore Technology Conference, Houston, OTC 2080. 1974;2:473 – 483.
- Phoon KK, Kulhawy FH, Grigoriu MD. Reliability based foundation design for transmission line structures. Electric Power Research Institute, Palo Alto, Calif., Rep. No. TR-105000; 1995.
- 26. Phoon KK, Kulhawy FH. Characterization of geotechnical variability. Canadian Geotechnical Journal. 1999;36(4):612-624,
- Shill SK. Reliability analysis of reinforced concrete shallow footings designed using BNBC 2006, M.Sc. Engineering thesis, Department of Civil Engineering, Dhaka University of Engineering & Technology (DUET), Gazipur-1700, Bangladesh; 2015

© 2016 Shill and Hoque; This is an Open Access article distributed under the terms of the Creative Commons Attribution License (http://creativecommons.org/licenses/by/4.0), which permits unrestricted use, distribution, and reproduction in any medium, provided the original work is properly cited.

> Peer-review history: The peer review history for this paper can be accessed here: http://sciencedomain.org/review-history/13854